NWF State College Graduation Survey Results 2011-2016



NUMBER OF SURVEY RESPONDENTS

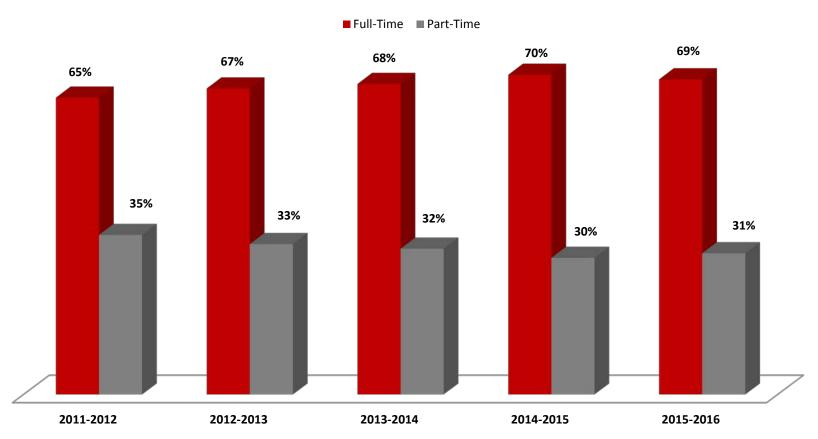


2011-20121,615
2012-20131,704
2013-20141,523
2014-20151,482
2015-2016236*

^{*}A new survey software has been initialized

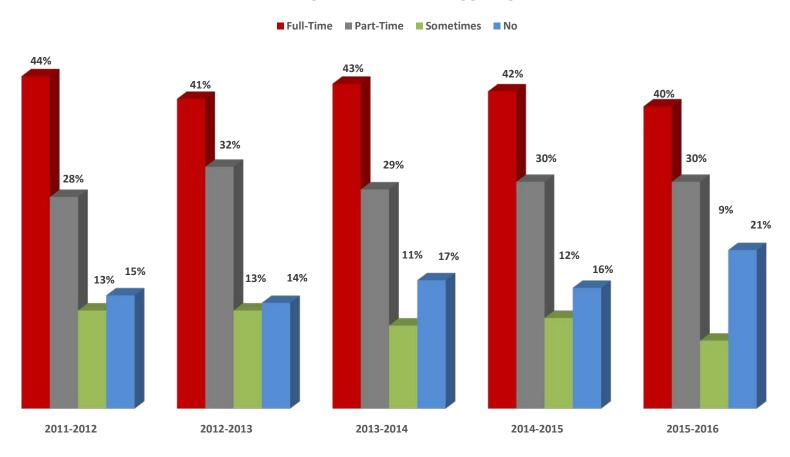


FULL-TIME/PART-TIME ATTENDANCE



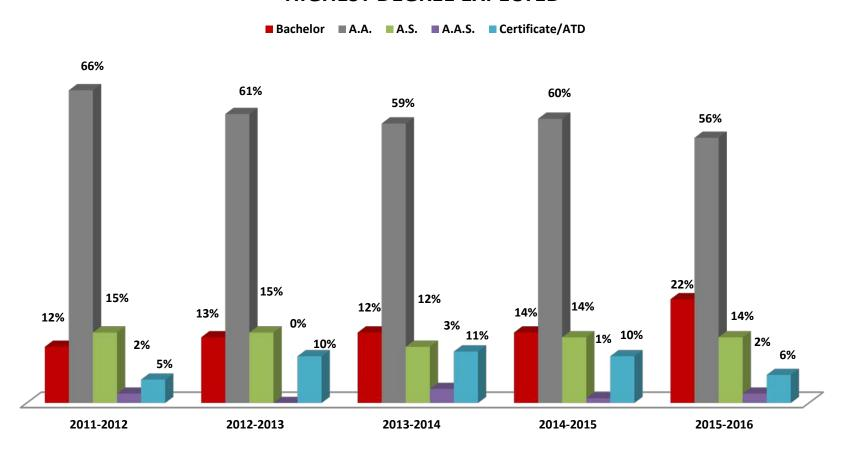


EMPLOYMENT WHILE IN COLLEGE





HIGHEST DEGREE EXPECTED





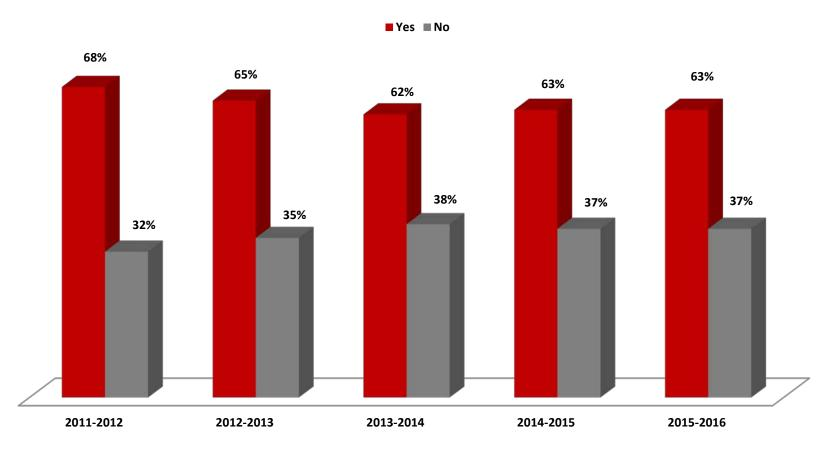
WHAT IS YOUR MAJOR FIELD OF STUDY AT NWFSC?

2015-2016 Responses

FIELD OF STUDY	NUMBER OF RESPONSES	
Business	4	17
General A.A.	4	14
Teacher Education	3	32
Nursing	2	23
Engineering	1	8
Natural Sciences	1	1
Criminal Justice		9
Information Technology		7
Communications		5
Humanities and Fine Arts		5
Emergency Services		4
Social Sciences		4
Mathematics		2
Science		2
Radiology		1
TOTAL RESPONSES	21	.4



PLAN TO ATTEND ANOTHER INSTITUTION?



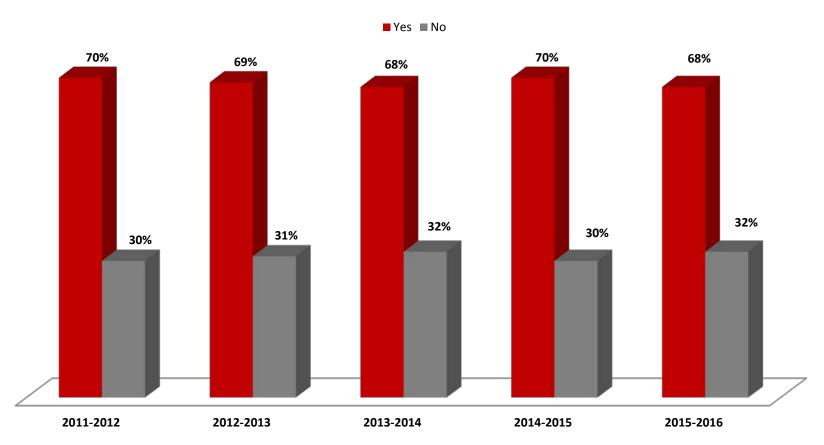


IF YOU PLAN TO CONTINUE YOUR EDUCATION, WHAT INSTITUTION DO YOU PLAN TO ATTEND? 2015-2016 Responses

INSTITUTION	NUMBER OF RESPONSES
University of West Florida	53
Florida State University	14
Undecided/Not Applicable	13
University of Florida	10
Northwest Florida State College	9
University of Central Florida	6
Troy University	4
University of Alabama	3
Fortis Institute for cosmetology	2
Gulf Coast State College	2
University of North Florida	2
University of South Alabama	2
University of South Florida	2
TOTAL RESPONSES	122

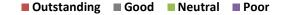


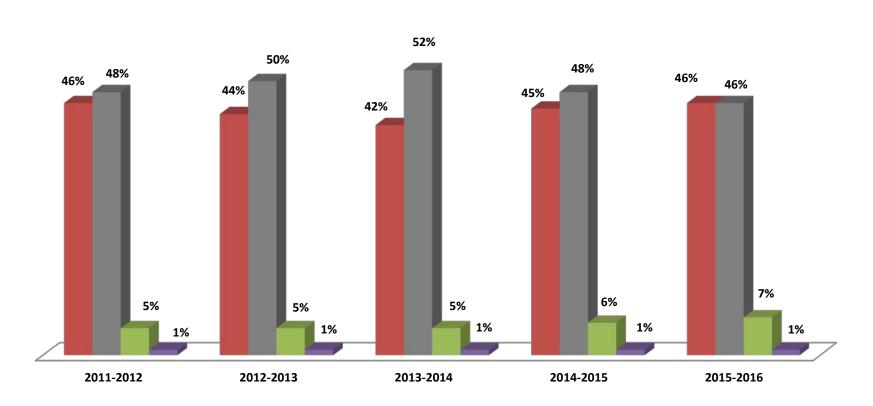
EMPLOYED AFTER GRADUATION?





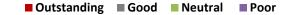
RATING OF PROGRAM IN WHICH ENROLLED

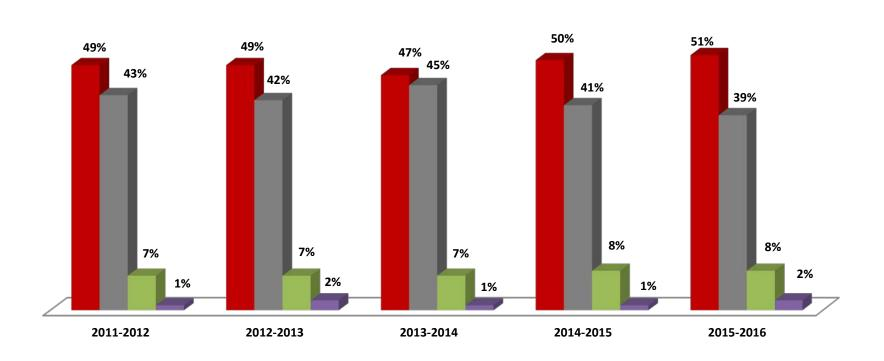






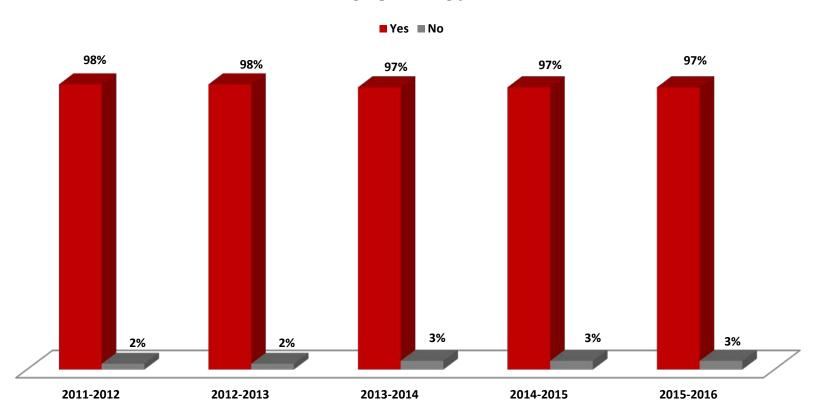
HOW WOULD YOU RATE THIS COLLEGE IN HELPING YOU ACHIEVE YOUR EDUCATIONAL GOALS







WOULD YOU RECOMMEND THIS COLLEGE TO POTENTIAL STUDENTS?





What did you like LEAST about the college? 2015-2016 Responses

- Class/Degree Offerings (26%)
- Instructors (12%)
- No Dislikes (11%)
- Issues with Student Support (10%)
- Cost (9%)

- Website/Internet/D2L (9%)
- Lack of Parking (8%)
- Campus Quality (6%)
- Clubs/Athletic Activities (5%)
- Everything (2%)
- Student Diversity (2%)



What did you like BEST about the college? 2015-2016 Responses

- Instructors (26%)
- Flexible and Convenient Schedule (16%)
- Small Classes (16%)
- Quality of Campus (16%)
- Helpful and Friendly Staff(6%)
- Resources (6%)
- Website/D2L (5%)

- Collegiate High School (2%)
- Cost of Tuition (2%)
- Convenient Location (2%)
- Military Friendly (2%)
- Food (1%)



